Item #



Job _____

POLYMER UTILITY CARTS: DEEP LEDGE SERIES

Metro's Deep Ledge Series Utility Carts are designed for a wide variety of applications.

- Ultimate Cleanability: Smooth surfaces are designed to resist staining and wipe clean easily.
- Corrosion-Proof Shelves: All-polymer shelf will never corrode.
- Contains Spills: Deep Ledge Series shelves feature a deeper $2^{3}/4^{"}$ (70mm) ledge to contain product or spills.
- Specific Models with Microban® product protection: The blue Deep Ledge models ending in "MB" have built in Microban[®] product protection. This inhibits the growth of bacteria, mold, mildew, and fungi that cause odors, stains, and product degradation.
- Attractive Aesthetics allow for use in a variety of applications.
- Sturdy Construction: Each shelf can hold up to 150 lbs. (68kg), while each cart can hold up to 400 lbs. (180k).
- Easy-to-Adjust: Optional center shelf adjusts on 1" (25mm) increments.
- Ergonomic Handle designed for easy use.
- Easy, No-Tool Assembly: Ships knocked down.
- Deep Ledge Series carts are NSF listed.

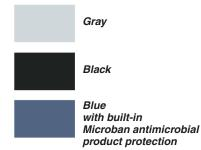


Deep Ledge Cart

Deep Ledge Cart



Colors for Deep Ledge Series:



*Microban® and the Microban® symbol are registered trademarks of the Microban Products Company, Huntersville, NC.

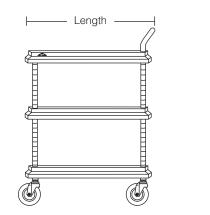


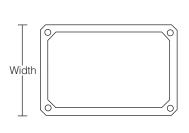
InterMetro Industries Corporation

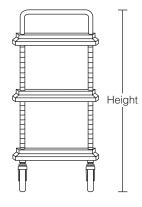
North Washington Street Wilkes-Barre, PA 18705 www.metro.com

POLYMER UTILITY CARTS: DEEP LEDGE SERIES



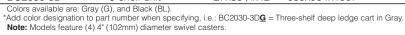






Deep Ledge Series Carts Cart is available in 2-shelf and 3-shelf models.

	Width/Length/Height		Pkd. Wt.		
Model No.*	Description	(in.)	(mm)	(lbs.)	(kg)
BC2030-2D	2-shelf unit	21 ¹ / ₂ x32 ³ / ₄ x42	546x831x1067	29	31.1
BC2030-3D	3-shelf unit	21 ¹ / ₂ x32 ³ / ₄ x42	546x831x1067	37 ¹ /2	17.0
BC2636-2D	2-shelf unit	27x38 ³ /4x42	685x984x1067	35	15.9
BC2636-3D	3-shelf unit	27x38 ³ / ₄ x42	685x984x1067	461/2	21.1





Deep Ledge Carts with Microban® Product Protection

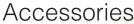
(Blue color only)

		Width/Leng	Width/Length/Height		Approx. Pkd. Wt.	
Model No.	Description	(in.)	(mm)	(lbs.)	(kg)	
BC2030-2DMB	2-Shelf Unit	21 ¹ / ₂ x32 ³ / ₄ x42	546x832x1067	29	13.1	
BC2030-3DMB	3-Shelf Unit	21 ¹ / ₂ x32 ³ / ₄ x42	546x832x1067	371/2	17.0	
BC2636-2DMB	2-Shelf Unit	27x38 ³ / ₄ x42	685x984x1067	35	16.9	
BC2636-3DMB	3-Shelf Unit	27x38 ³ /4x42	685x984x1067	461/2	21.1	
Note: Models feature (4) 4" (102mm) diameter swiv	el casters.				

e (4) 4" (10 n)

POLYMER UTILITY CARTS: DEEP LEDGE SERIES







					Approx.	
			Width/Height/Depth		Pkd. Wt.	
Model No.	Description	Fits Cart	(in.)	(mm)	(lbs.)	(kg)
MF222	Wastebasket Only	Deep Ledge Series	14 ³ /8x15 ³ /8x10 ³ /8	365x391x264	2.8	1.3
BCWB2D	Wastebasket (including holder)	BC2030-D	21 ¹ / ₄ x27 ¹ / ₃ x13 ¹ / ₄	540x700x337	8.0	3.8
BCUB2D	Utility Bin (including holder)	BC2030-D	21 ¹ / ₄ x7 ³ / ₄ x14 ¹ / ₂	540x197x368	6.0	2.7
UB1	Utility Bin Only	Deep Ledge Series	16 ³ /8x6x11	416x152x279	2	0.9

Specifications

Bin — ABS thermoplastic Wastebasket — polyethylene

All Metro Catalog Sheets are available on our website: www.metro.com



InterMetro Industries Corporation North Washington Street, Wilkes-Barre, PA 18705 Phone: 570-825-2741 Product Information. U.S. and Canada: 1.800.992.1776 Outside U.S. and Canada: www.metro.com/contactus

L03-074A Printed in U.S.A Rev. 3/23

Information and specifications are subject to change without notice. Please confirm at time of order

Copyright © 2023 InterMetro Industries Corp.